

kitchenbook

Contents

Shaker

Mornington Shaker 04 Mornington Beaded 14 Mornington Outline 20 Mornington Vale 22 Crathorne 26 Crathorne Outline 36 Clarendon 38 Hunton 46 Hunton Outline 56 Fitzroy 58 Milbourne 62 Belsay Woodgrain 68 Belsay Smooth 74 Belsay Beaded 78 Broadoak 82 Stanhope 84

Modern

Outline

Remo	90
Porter	102
Porter Outline	114
Arlo	118
Unity	122
Stanhope	134
Glazed Doors	138
Shaker door collection	140
Modern door collection	142
Painted colour palette	146

150

Finishing Touches

Storage	154
Waste & Recycling	161
Handles	162
Handleless trims	164
Lighting	165
Worksurfaces	166
Sinks	168
Taps	170



kitchenbook

Your kitchen is the real heart of your home - a place to gather, create great food and share good times.

This is why creating your perfect space matters so much: so you have a lasting look that reflects your personal tastes, a layout that works for you, and all of the conveniences and space-saving features that will make every day in your kitchen a delight.

Let this brochure ignite your imagination and inspire you with new possibilities and ideas to design the kitchen of your dreams.



PAINT-TO-ORDER COLOURS

Wherever you see our painted colours symbol, your kitchen can be painted in your choice of 35 shades.

See our full colour palette on page 146.



OUTLINE

A unique, bespoke integrated handle collection full of character and charm.

See the full collection on page 150.



TRUE HANDLELESS

For a unique, seamless look opt for a 'true handleless' kitchen with a stylish rail trim.

See more information on page 164.



MADE-TO-MEASURE

This symbol highlights that a range is madeto-measure.

The whole kitchen will be made to fit your space and requirements.



BESPOKE SIZES

Indicates that the door family is also available in bespoke sizes.

Any tricky little spaces you have can be overcome using bespoke elements.



Shaker

A classic Shaker kitchen will work beautifully in your home, whether it's small or large, city or country, period or modern. Handsome proportions, careful attention to detail and a hint of nostalgia all add to the timeless appeal of these style favourites. Built to last – and designed for lasting good looks, too.

Mornington Shaker This exquisite range combines the timeless, clean aesthetic of a Shaker style with the warmth and natural beauty of timber. This best-selling Shaker works equally well in traditional and modern kitchens, offering a neutral yet sophisticated backdrop. Doors: Mornington Shaker Taupe Grey & Copse Green Worksurface: Strata Quartz Calacatta Platinum Handles: Dartmouth Brass Bar (H1128.160.AGB) & Dartmouth T-Bar Handle (H1123.60.AGB) 4 | The Shaker Collection



Mornington Shaker











DOVE GREY





PORCELAIN

STONE

PARTRIDGE GREY









REGIMENT DUST GREY

HARTFORTH BLUE

GRAPHITE







CARBON



















Mornington Beaded Mornington Beaded celebrates traditional aesthetics, taking a classic Shaker style with an extra level of decorative detailing with the addition of an elegant quarterround bead. Painted in a brooding Graphite, this sophisticated design opts for dark tones with a striking granite worksurface for a contemporary take on a classic Shaker. Doors: Mornington Beaded Graphite Worksurface: Strata Granite Super White Eclipse Handles: Arden Matt Black D Handle (H1183.160497.MB) Tap: Nobili Live L-Spout, Matt Black (LIVE00113BM)

Mornington Beaded









TAUPE GREY



STONE



PORCELAIN

PARTRIDGE GREY









REGIMENT DUST GREY

HARTFORTH BLUE GRAPHITE









CARBON









Mornington Outline

Blend both the modern and traditional aesthetic perfectly by pairing the simple style of Mornington Shaker or Mornington Beaded with a distinctive Outline Edge integrated handle.



Mornington Beaded Outline Edge, Frontal: Regents Green, Backplate: Washed Oak



Mornington Shaker Outline Edge, Frontal: Storm Blue, Backplate: Aged Brass



Mornington Beaded Outline Edge, Frontal: Porcelain, Backplate: Bright Copper









Doors: Mornington Vale Putty **Worksurface:** Silestone Eclectic Pearl

Handles: Hexham Antique Bronze T-Bar (H1167.75.BR) & D Handle (H1166.160.BR)

Mornington Vale

This sophisticated design captures our in-frame effect range in a calming Putty shade, with the contrast of a statement island in deep Carbon. This elegant colour pairing highlights the classic detailing of Mornington Vale and creates a showstopping traditional kitchen space.



DUST GREY









REGIMENT

CARBON











Crathorne

Crathorne can be paired with any of the handles from our collection, combined with an eye-catching handleless trim to create a super sleek look, or customised with an integrated handle as part of our unique Outline collection.















Crathorne Outline

Personalise the Crathorne range even further with the wide variety of integrated Outline handle options. Not to mention the diverse range of backplate options to choose from.



Crathorne Outline Edge, Frontal: Graphite, Backplate: Antique Bronze



Crathorne Outline Edge, Frontal: Regiment, Backplate: Brushed Brass



Crathorne Outline Edge, Frontal: Storm Blue, Backplate: Walnut







Clarendon Clarendon's unique design combines a classic Shaker style with an in-frame detail for a sophisticated kitchen look. Featuring an intricate Ovolo bead, distinctive woodgrain, subtle narrow frame and optional beading, the range is crafted to create a timeless space you will love for years to come. Doors: Clarendon Shaker Hartforth Blue Handles: Hoxton Antique Bronze Effect Cup Handle (H1104.96.BR) & Weel Antique Bronze Effect Knob (H1091.60.BR) Clarendon | 39





Clarendon

This statement kitchen makes the most of the generous space available, with an inspiring island centrepiece, beautiful pantry unit and a feature appliance bank, all designed to make a lasting impression. A soft, refined colour palette, combined with elegant features brings the traditional design of Clarendon right up-to-date.



CARBON









Hunton A classic Shaker beautifully styled for the twenty-first century. Whether you are looking for an elegant, classic setting or a sleek, modern kitchen, Hunton's sophisticated design and smooth-painted finish lends itself to any environment. Doors: Hunton Hartforth Blue & Porcelain Worksurface: Strata Quartz Absolute Marbled White Handles: Knurled Aged Brass Bar Handle (H1126257B386AGB) & Knob Handle (K1111.20B384AGB)







Hunton

Typically considered a classic Shaker style, Hunton is a flexible range that can effortlessly serve in a modern kitchen setting. For a contemporary take, consider pairing the smooth-finish Shaker with statement features such as fluted glazed cabinets and open shelving.







DOVE GREY

TAUPE GREY



REGIMENT

HARTFORTH BLUE










GRAPHITE















Hunton Outline

Hunton's unassuming, one-piece design can take on a whole new look with an Outline Edge integrated handle. Choose from a variety of backplate finishes to offer a stylish, contemporary take on this modern Shaker.



Hunton Outline Edge, Frontal: Cadet, Backplate: Washed Oak



Hunton Outline Edge, Frontal: Silver Grey, Backplate: Antique Bronze



Hunton Outline Edge, Frontal: Copse Green, Backplate: Aged Brass













Fitzroy

For a quintessential country kitchen, this Fitzroy kitchen is shown in a soft Stone shade with complementary Industrial Matt Black hardware. In keeping with the country home style, traditional design elements can be seen throughout, including a tongue and groove end panel, glazed range doors, and curved cabinetry with matching accessories.







STONE

DOVE GREY











Create a refined and understated look by combining Fitzroy with an Outline Portal or Outline Edge integrated handle.



To explore the full Outline collection see page 150









Milbourne

The subtle woodgrain finish of Milbourne creates the perfect base for this classic kitchen. Pairing duo-tones, Dove Grey and Dust Grey, for further depth in a sophisticated design; complemented by a delicately silver veined worksurface.







SAGE

STONE





DOVE GREY

PARTRIDGE GREY





HARTFORTH BLUE CHARCOAL

















Belsay Woodgrain

A more contemporary take on a classic look, Belsay Woodgrain works beautifully in any context. Available in four soft neutrals, as well as a striking graphite, a deep blue, plus an on-trend green; Belsay Woodgrain is the perfect canvas for getting creative with splashbacks, tiles, flooring and other design elements.







TAUPE GREY

CASHMERE





PORCELAIN

DOVE GREY

REED GREEN







GRAPHITE

INDIGO









Belsay Smooth For an ultra-modern look, Belsay Smooth showcases a smooth finish in the contemporary, narrow-frame style of the Belsay door range. For those looking for a sleek finish, Belsay Smooth is the perfect alternative in a modern kitchen setting. Doors: Belsay Smooth Reed Green Worksurface: Strata Quartz Pietra Carbon Handles: Didsbury Matt Black Knob (K1120.33490MB) & D Handle (H1140.160497MB) Belsay Smooth | 75





Belsay Smooth

Showcased in Cashmere, this smooth Shaker door acts as the perfect foundation for an elegant, classic kitchen; paving the way for complementary, eye-catching features such as satin brass handles and a signature marble-look worksurface.







CASHMERE

DOVE GREY





PORCELAIN

REED GREEN

INDIGO







Belsay Beaded

For a soft, classic look, this Belsay Beaded kitchen in Taupe Grey showcases an array of traditional elements, from the inner beaded frame to a classic moulded plinth. Open shelving, a signature country-style feature, is displayed on a decorative tongue and groove panel for added detail. Overall, creating a traditional, premium look at Belsay's affordable price point.
















PORCELAIN













Broadoak

Our Broadoak range epitomises traditional kitchen design, highlighting classic interior features, clean lines, and distinct woodgrain detailing. Its unique natural finish defines a rustic and timeless look that suits those looking for an ultra-traditional kitchen.



NATURAL







Stanhope Classic Collection With a total of four classic door styles across a variety of matt, super matt and woodgrain effect finishes, this versatile range offers an individual aesthetic, whether that be the simple styling of Bolam or the more decorative appearance of Langley. Doors: Stanhope Langley White Woodgrain Effect Worksurface: Silestone Hybriq Eternal Calacatta Gold Handles: Hexham Matt Black D Handle (H1166.160.MB) & T-Bar Handle (H1167.75.MB) Tap: Nobili Heron Semi-Professional, Chrome & Matt Black (HR125300CB)







Stanhope Classic Collection

DOOR STYLES



NEUTRALS



GREYS



GREENS BLUES



GLOSS



WOODGRAIN EFFECT





Modern

Our stunning collection of contemporary kitchens includes cutting-edge design elements, sleek lines, slab doors and stylish hues. For a unique, seamless design that is as practical as it is beautiful, opt for a true handleless kitchen with a trim. Get creative with your colours, materials and finishes – and create a look that is unique to you.



With its streamlined European influences and painted finish, our ever-popular Remo range brings you instant, unfussy sophistication. Integrated j-pull handles offer uninterrupted lines, easy opening and effortless cleaning. The overall effect is pure and simple. Choose to keep the look minimalist, or add bold touches of your own interior style.

Doors: Remo Matt Sea Glass
Worksurface: Strata Quartz Snowfall
Tap: Nobili Sorgente All-In-One J-Spout, Matt Black (LVUK0K133/AlOBM)



Remo

Remo's simplicity provides a great canvas with which to explore different colour palettes and textures whilst the added availability of bespoke feature handle options makes Remo perfect for those searching for a sleek, individual look.





SILVER GREY MATT



REGIMENT MATT/GLOSS



GRAPHITE MATT



HARTFORTH BLUE MATT



MATT ONLY





Remo offers a 'stop' handle feature that is as distinctive as it is functional.





























Porter

HARTFORTH BLUE MATT

Porter's flexibility allows it to be styled as a single colour-way for a really seamless effect, or mixed with complementing colours and finishes to create your own uniquely personalised look. Shown here in endearing Gloss White with matching white trim handles, the sleek style is emboldened by striking worksurfaces and splashbacks.















For Handleless Trim options see page 164





Porter Outline

Offering the perfect canvas to unleash minimalist styling, Porter is available with a choice of Portal, Edge, Channel and Extended Channel Outline integrated handles, so you can create a timeless, contemporary space, that is perfect for any home.



Porter Outline Portal, Frontal: Olive, Backplate: Walnut



Porter Outline Edge, Frontal: Pimento, Backplate: Washed Oak



Porter Outline Extended Channel, Frontal: Porcelain, Backplate: Matching

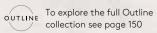









Doors: Porter Outline Matt White & Matt Carbon Worksurfaces: Silestone Corktown & Silestone Seaport Outline handle: Channel with matching backplate & Extended Channel with Walnut backplate











Arlo

Arlo is the perfect choice for those looking to create a simple yet chic kitchen in a modern-day setting. The warm undertones from our neutral coloured door collection adds a sense of welcoming to the space whilst maintaining a sleek and clean aesthetic.







DOVE GREY MATT/GLOSS

TAUPE GREY MATT/GLOSS

WHITE MATT/GLOSS























Unity






Unity offers a versatile range of colours and finishes. Select from over 50 ultra-contemporary shades across lustrous high gloss, smooth supermatt, gloss metallic, feature concrete and woodgrain finishes. You even have the choice of door edge: go with a two-tone 3D glass effect or matching edges for a seamless look.

EDGE OPTIONS UNITY made-to-measure is available in 2 edge options. TWO-TONE 3D GLASS EFFECT MATCHING EDGE (for a contrasting look)

Two-tone 3D glass effect edging is available in gloss finishes only.

COLOUR COLLECTION

DELUXE SUPERMATT FINISHES



SUPERMATT FINISHES



GLOSS FINISHES



GLOSS METALLIC FINISHES



VISUALISE YOUR NEW UNITY KITCHEN

Explore all of our Unity options by using our configurator. Here you can mix and match finishes and create your perfect kitchen.





LUXE INDUSTRIAL COLLECTION

LUXE METALLIC FINISHES



LUXE BRONZE METALLIC



LUXE STEEL METALLIC



LUXE ANTHRACITE METALLIC

BRUSHED METALLIC FINISHES



BRUSHED CHAMPAGNE graphite reverse)



BRUSHED BRONZE graphite reverse)



BRUSHED ANTHRACITE

graphite reverse)

ANODISED METALLIC FINISHES



OXIDIZED BRONZE

OXIDIZED ANTHRACITE

Metallic colours have a directional finish as indicated by arrows on the protective film.

Arrows should all face in the same direction when fitting. Drilling must be specified left or right hand with metallic doors.

CONCRETE FINISHES







HAYWARD CONCRETE

TRELLICK CONCRETE

BANHAM CONCRETE

STONE COLLECTION

MARBLE FINISHES







МОСНА PIETRA



BI ACK MARQUINA

WOODGRAIN COLLECTION

LINEAR WOODGRAIN



NATURAL OAK LINEAR



TOBACCO OAK BLACK OAK LINEAR LINEAR





LIGHT OAK STRIPED



DARK OAK STRIPED



WHITE HALIFAX OAK



NATURAL WOODGRAIN - Matching edge only.

NATURAL DAVOS OAK



GREY BARDOLINO



NATURAL HALIFAX OAK



BROWN ORLEANS OAK

RUSTIC WOODGRAIN



NATURAL OAK MONTANE



WASHED WALNUT MONTANE



STRIPED WOODGRAIN







LINCOLN WALNUT

NATURAL CARINI WALNUT CASELLA OAK

MARONE

SHADOW



Stanhope Modern Collection Featuring the simple Whitfield slab or the integrated handle design of Acomb, the Stanhope collection offers stylish and sleek modern kitchens in a choice of colours and finishes at an affordable price point. Doors: Whitfield Gloss White Worksurface: Dekton Daze Handleless Trim: Aluminium Tap: Nobili Aquerelli J-Spout, Chrome (GRC5117CR) Shelving: Kesseböhmer YouK System Stanhope | 135





Stanhope Modern Collection

DOOR STYLES





АСОМВ

NEUTRALS



GREYS



GREENS

SAGE





BLUES







GLOSS - Not Available in Acomb or Angled Doors



WOODGRAIN EFFECT






Doors: Black Glazed with Porter Matt White Worksurfaces: Strata Quartz Brilliant White & Strata Granite Sinuous White



Glazed Doors

Our glazed doors are perfect for creating a statement piece in an ultra-modern setting. Alternatively, our fluted design offers just a partial view into the cabinet.





BLACK GLAZED

FLUTED GLAZED



Door: Fluted Glazed

Shaker door collection

BELSAY WOODGRAIN







CASHMERE



DOVE GREY



REED GREEN



GRAPHITE



INDIGO

BROADOAK





NATURAL

BELSAY BEADED



PORCELAIN



DOVE GREY



REED GREEN



Available in painted colours

BELSAY SMOOTH



PORCELAIN



CASHMERE

Available in painted colours





REED GREEN



PORCELAIN

CLARENDON



PORCELAIN























CRATHORNE











GREY

REGIMENT















FITZROY







DOVE GREY










PORCELAIN STONE

140 | Shaker Door Collection

HUNTON



MILBOURNE



MORNINGTON BEADED



MORNINGTON SHAKER



MORNINGTON VALE



Modern door collection

PORTER



REMO



ARLO



FEATURE GLAZED DOORS





Painted colours also available. See colour palette on PAGE 146



Door family is also available in Outline. See details on PAGE 150



Available as a 'true handleless' kitchen with a stylish rail trim.



This symbol highlights that a range is available in made-to-measure sizes



Indicates that the door family is also available in bespoke sizes

EXPLORE THE WEALTH OF **OUTLINE OPTIONS AVAILABLE**



by using our Configurator online

With over 2,500 combinations, this handy tool is the easiest way to explore our collection of door styles, colours and backplate options.

Share your finished creation with your kitchen designer who will be able to continue you on your journey to your dream kitchen.

Discover all the possibilities today

www.outlinekitchens.co.uk






Stanhope

STANHOPE CLASSIC




One piece shaker



One piece narrow shaker

V-groove shaker

STANHOPE MODERN



Square slab

Integrated handle Not available in Gloss

NEUTRALS



GREYS



GREENS BLUES



GLOSS - Not Available in Acomb or Angled Doors



WOODGRAIN EFFECT



Unity



FDGF **OPTIONS** UNITY made-to-measure is

available in 2 edge options.

MATCHING EDGE

TWO-TONE 3D GLASS EFFECT (for a contrasting look)



Two-tone 3D glass effect edging is available in gloss finishes only.

COLOUR COLLECTION

DELUXE SUPERMATT FINISHES



SUPERMATT FINISHES



GLOSS METALLIC FINISHES



FJORD METALLIC



GOLD METALLIC

GLOSS FINISHES



LUXE INDUSTRIAL COLLECTION

LUXE METALLIC FINISHES



LUXE BRONZE LUXE STEEL METALLIC



METALLIC

LUXE METALLIC

ANODISED METALLIC FINISHES





OXIDIZED BRONZE

OXIDIZED ANTHRACITE

Metallic colours have a directional finish as indicated by arrows on the protective film. Arrows should all face in the same direction when fitting. Drilling must be specified left or right hand with metallic doors.

BRUSHED METALLIC FINISHES



BRUSHED CHAMPAGNE (Features a



BRONZE (Features a graphite reverse) graphite reverse) graphite reverse)



BRUSHED ANTHRACITE



CONCRETE FINISHES

HAYWARD TRELLICK



CONCRETE

CONCRETE

WOODGRAIN COLLECTION

LINEAR WOODGRAIN





BLACK OAK LINEAR

ΝΔΤΙΙΡΔΙ

TOBACCO OAK LINEAR

RUSTIC WOODGRAIN



WASHED



NATURAL OAK MONTANE

MONTANE

TOBACCO OAK MONTANE

STRIPED WOODGRAIN





Light Oak and Dark Oak Striped come with a textured relief. On the frontals the stripe runs vertically, on the plinth it runs horizontally.

LIGHT OAK STRIPED

DARK OAK STRIPED

NATURAL WOODGRAIN - Matching edge only







GREY

BARDOLINO OAK



NATURAL

HALIFAX OAK ORLEANS OAK



BROWN

VISUALISE YOUR NEW UNITY KITCHEN

Explore all of our Unity options by using our configurator. Here you can mix and match finishes and create your perfect kitchen.



STONE COLLECTION

MARBLE FINISHES



STATUARIO



PIFTRA



LINCOLN WALNUT BLACK MAROUINA

NATURAL HALIFAX OAK DAVOS OAK

CARINI

WALNUT

NATURAL

MARONE CASELLA

Painted colour palette



Wherever you see our painted colours symbol, your kitchen can be painted in your choice of 35 shades. Opt for a unified colour scheme, or embrace the freedom of a more eclectic statement.

WHITE COLLECTION







NEUTRAL COLLECTION LIGHT NEUTRALS



MID-TONE NEUTRALS



DEEP NEUTRALS





GREY COLLECTION COOL GREYS



SOLACE GREYS



RED COLLECTION











GREEN COLLECTION

BLUE GREENS







CHALK BLUE

CHINA BLUE

SEA GLASS

OLIVE GREENS







SAGE

OLIVE

FOREST GREENS









REGIMENT

REGENTS GREEN

COPSE GREEN

BLUE COLLECTION PASTEL BLUES









IVES BLUE

CADET

DUSKY BLUES









STORM BLUE

CHARCOAL

INK BLUES









HARTFORTH BLUE

MAJESTIC TEAL



NOTE: Whilst every effort has been made to accurately represent painted colours, actual product colours may vary slightly from colours shown in this brochure.

If opting for a dark kitchen, it is worth noting that darker shades can show up fingerprint marks more easily than lighter finishes, however these are easily removed with a soft microfibre anti-scratch cloth.





A unique, bespoke integrated handle collection full of character and charm, Outline allows you to create a kitchen environment as individual as you are.



CHOOSE FROM FOUR BEAUTIFULLY FORMED HANDLE OPTIONS



The timeless, circular shape of Portal offers an elegant and soft handle choice, that works particularly well when paired with a modern door range. Portal's distinctive round backplate, captures an eclectic and retro feel.

Available on Porter & Fitzroy.



EDGE___

Subtly sculpted into the perimeter of the door, Edge offers a refined and considered handle that is equally suited to modern or traditional settings. It's beautifully curved corners soften the overall design, whilst adding depth and interest.

Available on Porter, Hunton, Fitzroy, Crathorne, Mornington Beaded & Mornington Shaker.



CHANNEL

The linear appearance and striking rectangular backplate of Channel offers a contemporary and reserved handle with a subtle emphasis towards flow and movement, synonymous with a seamlessly sleek design.

Available on Porter.



EXTENDED CHANNEL

A natural evolution of Channel, Extended Channel's bold, geometric shape creates a beautifully sleek, ultra-modern appearance for a functional yet adventurous handle, perfectly suited to the modern-day homeowner.

Available on Porter.



PAIR ANY OF THESE VERY DIFFERENT HANDLE CHOICES WITH AN ARRAY OF DISTINCTIVE BACKPLATES

TIMBER

PAINTED

OAK

WALNUT

MATCHING

CARBON



CHOOSE FROM 10 COMBINATIONS

	PORTAL	EDGE	CHANNEL	EXTENDED [CHANNEL]
PORTER	✓	✓	✓	✓
FITZROY	✓	✓	-	-
HUNTON	-	✓	-	-
CRATHORNE	-	√	-	-
MORNINGTON SHAKER	-	✓	-	-
MORNINGTON BEADED	-	✓	-	-



EXPLORE THE WEALTH OF DESIGN OPTIONS AVAILABLE BY USING OUR OUTLINE CONFIGURATOR ONLINE.

With over 2,500 combinations, this handy tool is the easiest way to explore our collection of door styles, colours and backplate options.

Share your finished creation with your kitchen designer who will be able to continue you on your journey to your dream kitchen.





Discover all the possibilities today

www.outlinekitchens.co.uk





CHOOSE YOUR LOOK

Including clever storage isn't just about the functional benefits, matching the look to suit your doors & worksurfaces means you're not just making your kitchen more user friendly and easier to work in, you're making it beautiful on the inside.

Wire Bases

Even price sensitive designs can include clever storage when wire based products are selected. While still benefiting from world leading Kesseböhmer product quality, wire based trays keep the cost down without compromising on the functional benefits.



SILVER CLASSIC - Powder coated wire tray

Chrome Arena

Boasting anti-slip solid bases, chrome products typically lend themselves to classic kitchen designs, and with a choice of round or flat gallery rails you can create a look to perfectly complement your kitchen design.



CHROME ARENA

- Chrome plated rail
- Anti-slip grey base



CHROME STYLE

- Chrome plated band
- Anti-slip grey base

Anthracite

In modern kitchens many people select a darker colourway for their internal storage, and our new solid sided "Pure" range means storage trays perfectly tone in with modern drawer units.



ANTHRACITE STYLE

- Powder coated anthracite band
- Anti-slip anthracite base



ARENA PURE

- Anthracite powder coated profiles
- Anti-slip anthracite base

Larder storage









From unpacking shopping to preparing meals, our range of larder solutions don't just speed up the chores and make jobs in the kitchen simple, they also ensure all your groceries are easier to see and reach, so food waste is dramatically reduced.

Which Larder do Lneed?

The Dispensa

Typically used in slimmer larder units, the Dispensa larder allows complete access and visibility to the entire contents of the cabinet in one movement, and Kesseböhmer's market leading quality ensures that even when fully loaded with 100kg of groceries, the unit moves smoothly with minimal effort.

The Tandem Side

Even when planning on a budget. you can still enjoy the functional benefits of clever storage. The Tandem Side shelving system means you'll double the access and visibility of each part of your wide larder by splitting each level in two. What's more, clever German engineering means that the weight of the groceries on the door shelf is transferred back in the cabinet, so hinges aren't put under stress and your door wont move over time.

The Tandem Solo

Simply open the door and the entire content of the cabinet is effortlessly pulled forward towards you.

The Convoy

The last word in luxury, our Convoy range is available with glass and wooden shelving elements giving a premium aesthetic to your internals.



Dispensa Larder with Arena Pure Anthracite shelves.



Tandem Side with Arena Style shelves



Tandem Solo with Chrome Arena Shelves



Convoy Premio in Anthracite with optional wooden elements



Corner Storage









Planning an L or U shaped kitchen can mean wasted space in corner cabinets. The Kesseböhmer LeMans is the world's best-selling kitchen storage product, and with an impressive 25kg weight capacity per shelf it's perfect for easy storage and access of heavy plates, crockery, pots and pans.



Anthracite LeMans with Arena Style Trays



Anthracite LeMans with Arena Style Trays



The Moveboard provides an entry level alternative to the LeMans for value driven kitchens

Wall Storage

Whilst wall cabinets can provide extra space for storage, higher sections are often left inaccessible for many. The iMove provides easy access to upper shelves, without compromising on aesthetics.





iMove shown in Anthracite & Oak Effect shelves

Bespoke Shelving

Open and broken plan living continues to be a trend; using shelving instead of cabinetry can make spaces feel larger, without compromising on storage space.





Kesseböhmer's YouK storage system can be designed to fill different height, widths & depths to complement or replace traditional cabinetry

Base Units

Slim base units don't always typically suit traditional drawers. Kesseböhmer base pull-outs provide instant visibility and access to all areas of a base unit in one movement; perfect for maximising useable cabinet space.







Even a 150mm space can provide a surprising amount of storage for groceries

Drawer inserts

We have developed a comprehensive range of modular elements for deep & shallow drawers; no matter how wide your drawer units are, cutlery inserts are available with a variety of additional optional components to organise everything from knives and spices, to cling film and crockery!



Ask your retailer for a copy of our Beautiful on the Inside for more ideas and inspiration.

Drawer inserts





Foil/Film Dispenser



Knife Block



Spice Holder



Cross Divider

Plastic drawer inserts

If your kitchen plan doesn't suit oak, then we also offer a wide-range of high quality scratch resistant inserts with modular accessories.







Wooden Chopping Board

Gollinucci



Knife Block



Foil/Film Dispenser

Waste & recycling



Waste management and recycling has never been more important. When planning your new kitchen, be sure to carefully consider where & how waste food and empty packaging will be stored.

Base mounted

Housed behind hinged doors typically in slimmer cabinets, these bins can be easily pulled out with the lid remaining in place.

Door mounted

For maximum convenience and capacity, bins can be mounted to the rear of doors. The range includes a soft close as standard, is available in light or dark grey, and is available with the option of fixed or removable lids.

Drawer mounted solutions

Half height deep drawer units can provide a deceptive amount of space for both recycling and food waste; widths of up to 1000mm can hold up to 58l in multiple compartments.



Pull-out solutions are a cost effective way to keep your kitchen free from unsightly free-standing bins.



Your kitchen designer will be able to advise on the best place to locate your internal bin.



The 9XL Waste Bin series is increasingly popular in modern kitchen designs

Handles

Although small, handles play a big part in determining your overall kitchen look. Whether strong and structured, simple and contemporary, elegant and characterful, or full of exciting texture, our extensive handle collection offers something for every style and taste.

Here is just a small selection to inspire your kitchen design. Speak to your retailer to discover even more handle options.

01.



02.



03.



04.



- 01. Stainless Steel Effect
- 02. Chrome
- 03. Nickel
- 04. Knurled

05. 06. 07.








08. 09.





- 05. Black
- 06. Warm Metallics
- 07. Antique
- 08. Colour
- 09. Material

Helping you make the perfect choice

Choosing the right kitchen handles can really help to add your own personality and flair into your design - whether you choose one style or mix it up with several! Of course, your retailer is there to help you make a stunning choice which will perfectly complement your kitchen, and create a striking finish in your space.

Ask your retailer for a copy of our Handle Collection brochure for more ideas and inspiration.



Handleless trims

Our collection of 'true handleless' kitchens feature an ultra-modern, linear, handleless trim. This smart rail system sits neatly between the door and cabinet to create a void that enables you to reach in and easily open the cupboard.

This simple yet effective system not only functions seamlessly, but can also completely transform the overall look and feel of your kitchen when applied in any of our striking colours and finishes - creating an eye-catching design that is all about clean, uninterrupted lines.

We offer seven unique handleless trim finishes for you to choose from. Whether you opt to pair your trim with matching doors to create a seamless, continuous look, or combine it with contrasting colours for a bold, individual style, our handleless trim can create a truly distinctive kitchen with a personal touch.

Gola Collection











ProEdge Collection





Matt Graphite



Metallic Brass



For use with any of our 'true handleless' ranges including Crathorne and Hunton, our handleless Shaker options, Porter, our best-selling slab door, and Unity made-to-measure ranges.

Ask your retailer for more ideas and inspiration.



Lighting

Lighting is no longer just a kitchen accessory, it's a necessity. Creating a tailored lighting plan in the early stages of your kitchen design, will not only make your space feel lighter and brighter, but it can add that all important wow-factor. Don't worry, your designer is there to help you to make those all important lighting choices - but here are some of the key design elements to consider.



What do I need and where?

In selecting the most appropriate lighting for the various tasks being carried out in your kitchen, a good place to start is considering these three key lighting environments – Task, Mood and Convenience.



Task Lighting

Task lighting provides effective light to undertake everyday activities such as food preparation. Perfectly positioned, task lighting makes the kitchen an efficient working space.



Convenience Lighting

Convenience lighting has a more specific purpose. It is directional and intended to be focused towards a specific area or to be used for a particular job in drawers or in cabinets.



Mood Lighting

Also referred to as feature, decorative or accent lighting, mood lighting is used to add dimension and depth to the room in order to create atmosphere and provide personality.

Worksurfaces

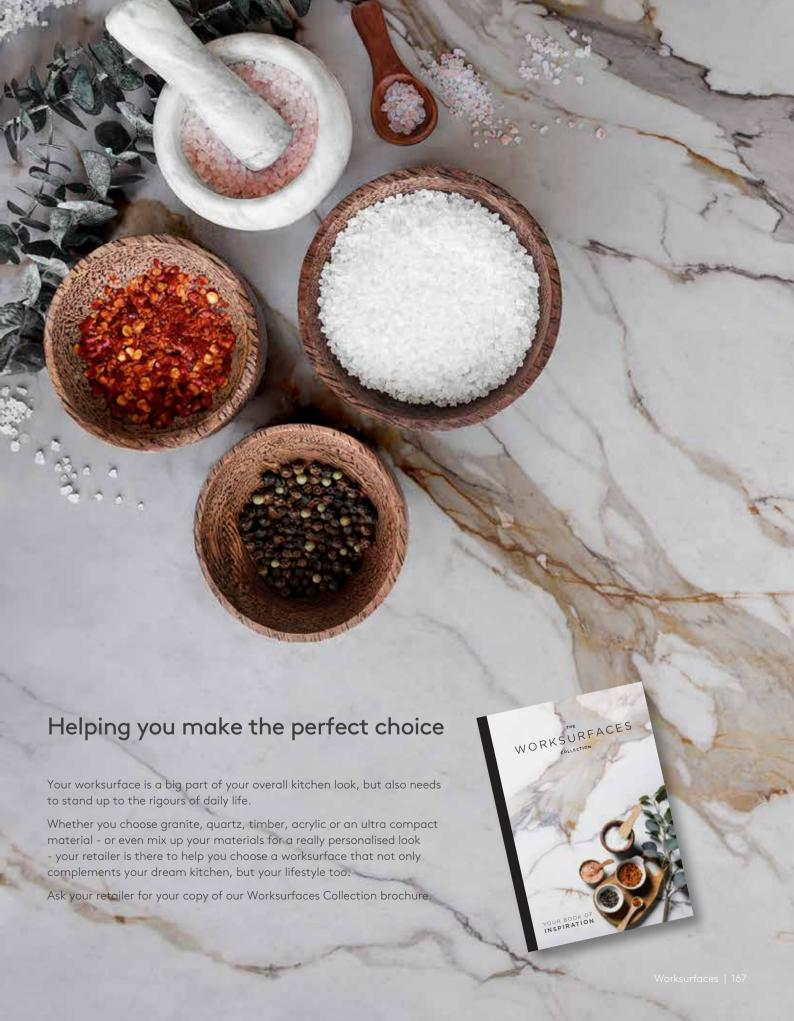
Selecting the right worksurfaces is essential for creating a kitchen that not only looks great but also suits your lifestyle.

Our beautiful collection of worksurfaces offers something for every home in a wide variety of materials, patterns, shapes and finishes.

Here you'll find a small selection of worksurfaces to help inspire you. Don't forget to ask your retailer for your copy of our worksurfaces brochure, to experience our extensive collection at your leisure.

01. 02. 03. 04. 05. 06.

- 01. White Pure, Veined, Speckled
- 02. Neutral Pure, Veined, Speckled
- 03. Grey Pure, Veined, Speckled
- 04. Black Pure, Veined, Speckled
- 05. Industrial
- 06. Timber



Sinks

Receiving consistent everyday use, your sink needs to meet the requirements of your daily home life, whilst complementing and enhancing your overall style.



As part of our Alveus Sinks Collection, you have three beautiful ranges to choose from to achieve your desired look and functionality.



Stainless Steel Collection

Designed with premium grade Stainless Steel that's 100% recyclable, this collection provides strength and longevity, with a resistance to high temperatures, rapid temperature changes, impacts and chemical influences.



Granital Collection

Formulated from high quality quartz bound by a premium binding agent, our Granital sinks provide strength and durability, as well as an impressive resistance to temperature shocks.



Monarch Collection

Thanks to a world leading PVD Treatment, the Monarch Collection boasts increased scratch resistance and is available in a striking Anthracite, Bronze, Copper or Gold finish.



Taps

With daily handling, your tap is an essential element of your kitchen, not only visually as part of the overall design, but practically as it needs to meet the demands of day-to-day use.



We recommend Nobili taps, as the only tap brand globally to offer a 20 year cartridge guarantee, they offer a wide collection of taps with covering different styles and functionality.



SINGLE LEVER TAP

This traditional style conveys sleek lines with a single handle lever. Available in an extensive range of premium finishes, including Gold and Bronze for an opulent look.



DUAL LEVER TAP

With the added functionality of two handles, dual lever taps offer a more structured design for your kitchen sink. In addition to this, you can explore more elaborate and stylised looks within this category.



SEMI-PRO TAP

Offering maximum flexibility, these multifunctional taps can also provide 360° movement for ultimate practicality and convenience, whilst showcasing a truly unique and modern look.



MULTI-FUNCTIONAL

An all-in-One system designed to dispense instantly mixed running water, boiling water at 99 °C and three types of filtered water: room temperature, chilled and chilled sparkling.







Bedrooms & Home Office Are you dreaming of a beautiful bedroom where you can unwind at the end of a long day? Would you like a home office that seamlessly balances design and function? Whatever your space, style or specific requirements, our ranges can combine strong looks with impressive functionality to transform other rooms in your home. Request a copy of our Bedrooms and Home Office brochure from your retailer today. Doors: Belsay Woodgrain Dove Grey Handle: Didsbury T-Bar (H1158.72.MB) & Knurled (H1140.192.MB)



kitchen book

Colour Reproduction

We take great care in the photography of products illustrated.

Due to variables between photographic and print processes,
colours and shades may vary from the actual product supplied.

Copyright Notice

Photographs and images supplied or made available by PWS are copyright works. All rights in them are reserved whether arising under the national laws of any country, any international treaty or convention, or in any other way. The copyright and all other rights in such photographs and images are owned by PWS Distributors Limited. The photographs and images may not be used, reproduced, transmitted, stored in any form or by any means without the prior written permission of PWS Distributors Limited, except as permitted by any law and then only to the extent strictly permitted by such law. PWS Distributors Limited asserts all its rights in or relating to such photographs and images and the copyright in them to the fullest extent possible in all parts of the world. (c) PWS Distributors Limited.



This publication is printed on materials from well-managed forests and is a paper for which the production and distribution has been carbon balanced by The World Land Trust.





